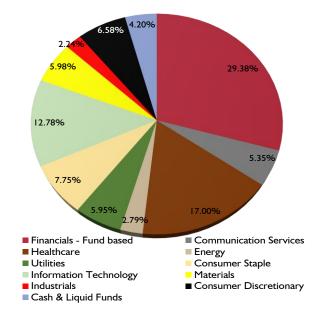
Investment Strategy

Portfolio strategy focused on investing into established businesses operating in industries with large addressable opportunities that present an opportunity for profitable growth.

Sector* Allocation

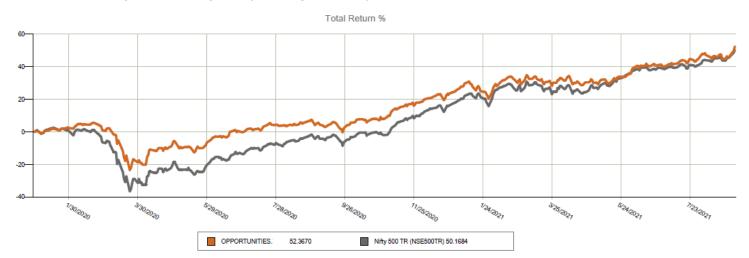
Model Portfolio weight: 31st August-2021



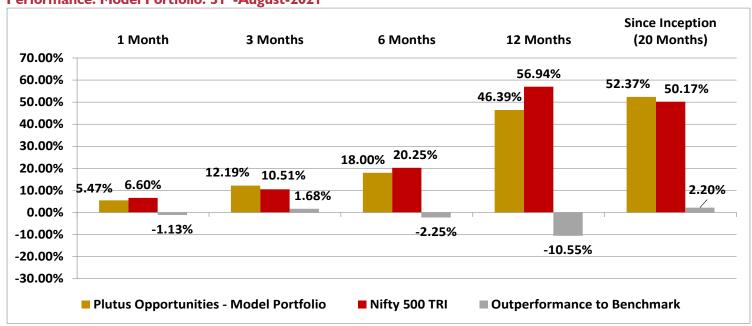
Top 10 Holdings: Model Portfolio (31st August, 2021)

| Company Name | Name Industry | | |
|----------------------------|------------------------|--|--|
| HCL Technologies Ltd. | Information Technology | | |
| ICICI Bank Ltd. | Financials | | |
| Cholamandalam Finance Ltd. | Financials | | |
| Gujarat Gas Ltd. | Utilities | | |
| Muthoot Finance Ltd. | Financials | | |
| Bharti Airtel Ltd. | Communication Services | | |
| Dr Lal Pathlabs Ltd. | Healthcare | | |
| Biocon Ltd. | Healthcare | | |
| United Spirits Ltd. | Consumer Staples | | |
| United Breweries Ltd. | Consumer Staples | | |

Performance Graph since Inception (31st August, 2021)



Performance: Model Portfolio: 31st-August-2021

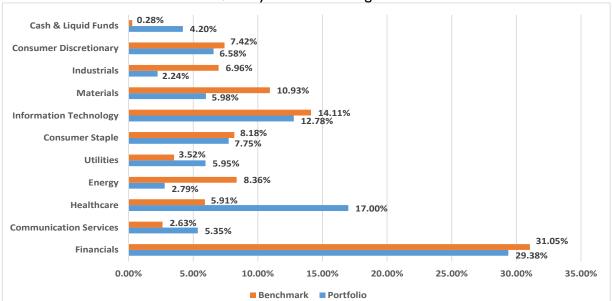


Risk Ratios (As on 31st August 2021)

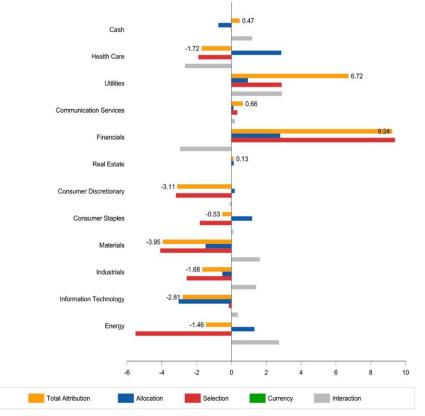
| 111311 1111111 7 111 7 111 1 1 1 1 1 1 1 | <u> </u> | | | | | |
|--|-----------|-----------|-----------|-----------|-----------|-----------|
| Ratio | 3 month | | 6 month | | l Year | |
| | Portfolio | Benchmark | Portfolio | Benchmark | Portfolio | Benchmark |
| Standard Deviation (Annualized) | 11.87 | 8.62 | 13.88 | 13.47 | 15.06 | 15.38 |
| Downside Risk (Annualized) | 7.95 | 6.03 | 10.36 | 10.36 | 11.23 | 11.80 |
| Sharpe Ratio | 4.63 | 5.24 | 2.61 | 3.08 | 2.94 | 3.58 |
| Jensen Alpha | 1.64 | - | -2.35 | - | -4.91 | - |
| Information Ratio | 1.03 | - | -0.60 | - | -1.06 | - |
| Treynor Measure | 0.47 | - | 0.39 | - | 0.50 | - |
| Beta | 1.18 | - | 0.93 | - | 0.89 | - |
| Correlation | 0.86 | - | 0.90 | - | 0.91 | - |

Comparison with NIFTY 500**

Sector Allocation - Model Portfolio V/s Nifty 500 as on 31 August 2021



Sectoral Attribution Analysis** (Since inception till August 31, 2021)



Portfolio Attribution Summary** (Since inception till August 31, 2021)

| Active Returns | 1.98 | |
|--------------------|-------|--|
| Allocation Effect | 3.75 | |
| Selection Effect | -6.60 | |
| Interaction Effect | 4.83 | |

Notes:*Sectors have been classified as per GICS performance standards. **The Motilal Oswal Nifty 500 fund has been used as a proxy index for 'Comparison with Nifty 500' and 'Attribution Analysis' tables. Investors should evaluate the risks of investing in investment products and should consult with their investment advisor(s) before considering an investment.

DISCLAIMER: TrustPlutus Wealth (India) Private Limited & TrustPlutus Family Office & Investment Advisers (India) Private Limited (hereinafter referred as TrustPlutus) declare that the data and analysis provided herein is provided for informational purposes. The information contained in this analysis has been obtained from various sources and reasonable care has been taken to ensure sources of data to be accurate and reliable. TrustPlutus is not responsible for any error or omission in the data or for any losses suffered on account of information contained in this analysis. While TrustPlutus has taken due care to ensure that all information provided is accurate however the company neither guarantees/warrants the sequence, accuracy, completeness, or timeliness of the aforesaid report. Neither TrustPlutus nor its affiliates or their directors, employees, agents or representatives, shall be responsible or liable in any manner, directly or indirectly, for views or opinions expressed in this analysis or the contents or any systemic errors or discrepancies herein or for any decisions or actions taken in reliance on the analysis. TrustPlutus does not take any responsibility for any clerical, computational, systemic or other errors in comparison analysis. TrustPlutus Family Office & Investment Advisers (1) Pvt Ltd is registered with the Securities and Exchange Board of India ("SEBI") as a non-individual entity under the SEBI Investment Advisers Regulations 2013 bearing registration code number INA000000557 (validity till 12/12/2023) having registered office at 108, Balarama, Bandra Kurla Complex, Bandra East, Mumbai-51 and correspondence address at 802, Naman Centre, G-Block, Bandra Kurla Complex, Bandra East, Mumbai-51, Telephone no. +91 22 62746000. Principal Officer is Mr. Sameer Kaul, Director. Contact Number 91 22 6274 6078, Email: sameer.kaul@trustplutus.com. SEBI local office address; SEBI Bhavan, Plat Number C4-A, G-Block, Bandra Kurla Complex, Bandra East, Mumbai-400051.The Advisory Services are being provided